Wild Horse and Burro Program Status

Presented by Dean Bolstad, Division Chief, Wild Horse and Burro Program

Wild Horse and Burro Advisory Board Meeting October 18, 2017





U.S. Department of the Interior Bureau of Land Management

Presentation Overview

- Bureau of Land Management Overview
- Wild Horse and Burro Act (1971 as amended)
- Program Status by the Numbers
- Appropriate Management Levels
- Management Tools
- Management Challenges
- Way Forward



Bureau of Land Management



Bureau of Land Management

- 1876 Mining Law
- 1934 Taylor Grazing Act
- 1964 Wilderness Act
- 1970 National Environmental Policy Act (NEPA)
- 1971 Wild Free-Roaming Horses and Burros Act
- 1973 Endangered Species Act (ESA)
- 1976 Federal Land Policy and Mgt. Act (FLPMA)
- 1978 Public Rangelands Improvement Act (PRIA)

Key Facts of the Wild Free-Roaming Horses and Burros Act of 1971, as amended

- Manage wild horse and burro populations on BLM and USFS public land
- Manage where found in 1971 (no relocation)
- Maintain a thriving natural ecological balance in support of multiple use



Key Facts of the Wild Free-Roaming Horses and Burros Act of 1971, as amended

- Authorization for helicopters for capture and motor vehicles for transport (1976 FLPMA)
- Immediately remove excess animals and determine if appropriate management levels are to be achieved by removal or destruction of excess animals or other means such as sterilization or natural controls (1978 PRIA)

Key Facts of the Wild Free-Roaming Horses and Burros Act of 1971, as amended

- Humanely destroy those for which no adoption demand exists (1978 PRIA)
- Sale w/o limitation (Appropriations Act, 2005)
 - Animals offered unsuccessfully for adoption 3 times
 - Animals older than 10 years

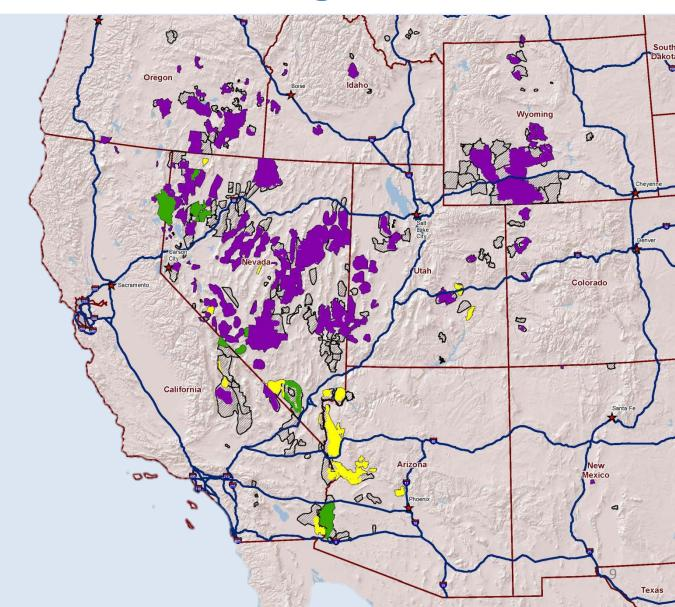


Wild Horses and Burros (WH&B) by the Numbers

- 10 Western states have WHBs
- 177 Herd Management Areas (HMAs)
- 26.9 million acres of public rangelands
- 26,715 animals is the Appropriate Managemer
- 72,674 animals on the range (as of March 2017)
 - o ½ in Nevada
- 43,813 animals in holding (September 2017)
 - 10,925 in 26 corrals (\$5.19 per day; \$24.3 million total in FY17)
 - 32,888 in 31 pastures (\$1.97 per day; \$23.3 million total in FY17)
- 4,183 adopted/sold in 2017 (\$1,891/animal adopted or sold)
 - Adoptions have declined from 7,800 in 2002 but are rebounding
- 4,209 removed from the range in 2017 (\$1,001/animal removed)



Herd Areas and Herd Management Areas



AUMs used by Wild Horses and Burros and Livestock In Wild Horse and Burro Herd Management Areas In 2016

- 793,000 Animal Unit Months (AUMs) consumed by WHBs in 2016.
 - Based on March 1, 2017
 population Estimate

 582,000 Animal Unit Months (AUMs) licensed & billed livestock use in 2016.





Appropriate Management Levels

WH&Bs are considered comparably with other resource values in land use planning

- ✓ Cultural values
- ✓ Rangelands
- ✓ Natural scenic values
- √ Minerals
- ✓ Watershed
- ✓ Wildlife
- ✓ Wilderness
- ✓ Historic values
- ✓ Wild Horses and Burros



Appropriate Management Levels

- Population range for long-term sustainability
- Established through public process
- Thriving natural ecological balance & multiple use relationships





Appropriate Management Levels

- Relies on data collected over 3-5 years:
 - Grazing utilization
 - Ecological condition and trend
 - Actual use
 - Climate & weather





Maintaining Herd Size at AML

Gather, remove, adopt/sale







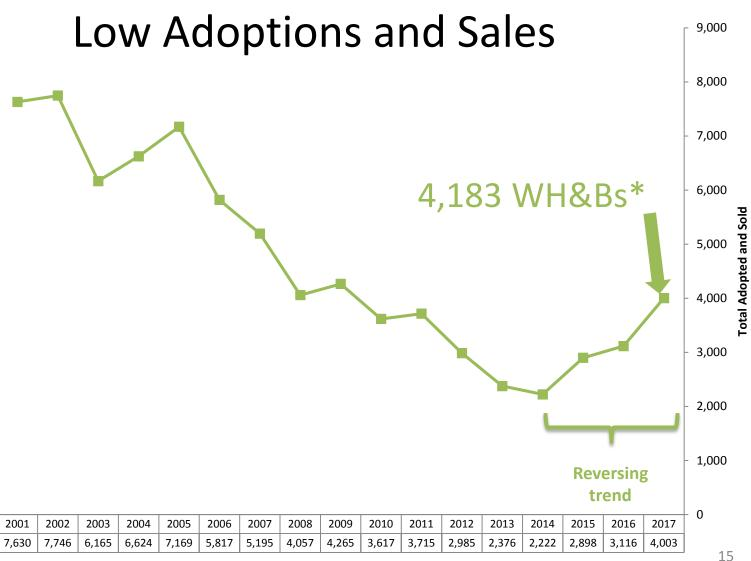
Fertility Control



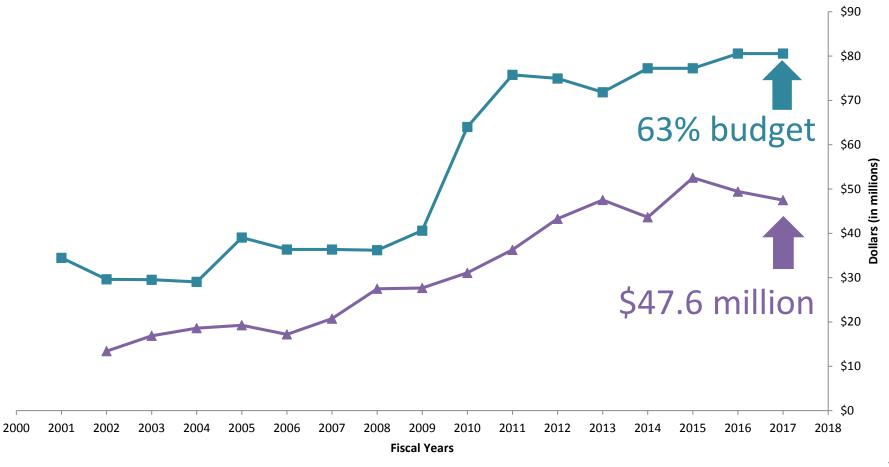




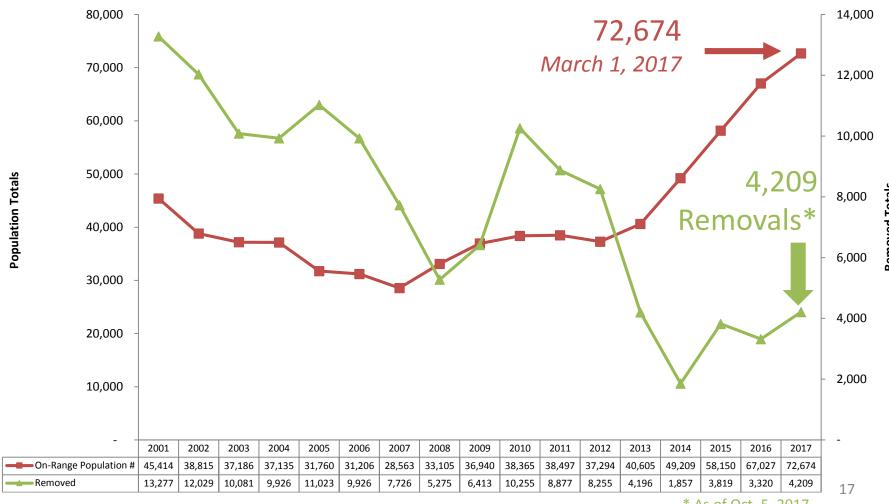
Adoption + Sales



High Costs to Care for Unadopted Animals





Overpopulation



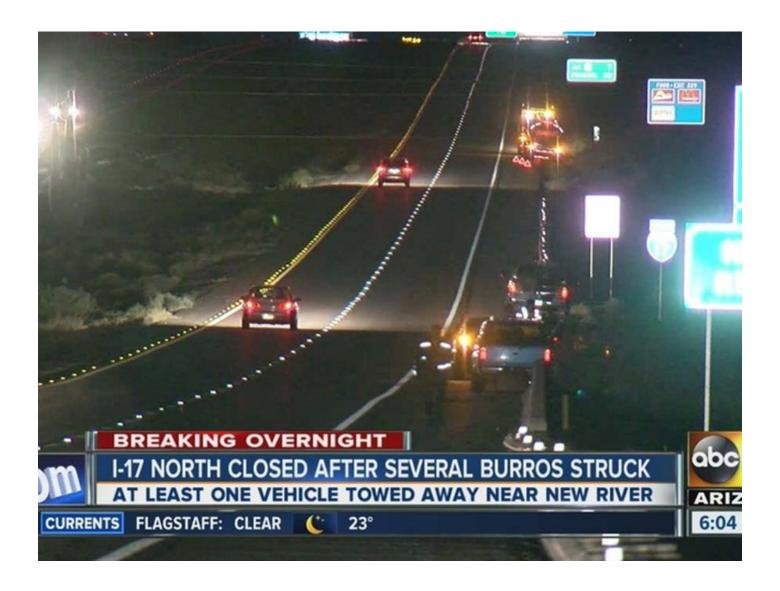












Way Forward

- The President's FY18 budget proposal includes request to:
 - Remove the rider prohibiting unrestricted sale and euthanasia of excess animal
 - Allow transfer to federal, state, & local governments for work animals.
- Consider other legislative options that support response to management challenges
- Continue 2015 research initiative to develop longer-lasting fertility control tools



Way Forward

Increase efforts to train animals through partnerships

Mustang Heritage Foundation: 2,000/year







Inmate Training Programs















Way Forward

- Seek more partnerships to support on-range and off-range management
- Engage private sector to assume the care of unadopted animals
- Once AML is achieved, minimize removals through widespread use of fertility control methods



End

Questions/Discussion

On-Range Branch Update FY 2017 Removals/Fertility Control

(Tentative totals for 2017)

- FY 2017 removals 4,209.
 - Helicopter Gathers = 3,399
 - Bait/water Trap = 810
- Contraceptive Vaccine Application
 - Darting = 234
 - Helicopter gathers = 607

On-Range Branch Update FY 2018 Removals

- 1,623 removals scheduled through December 8, 2017
 - Based on funding available under Continuing Resolution Legislation
- Gather schedule will be finalized once BLM has budget.



Research Update

- BLM Funded
 - 17 studies/projects ongoing
 - 2 planned but not started
 - 3 studies cancelled
 - 5 studies concluded
- Studies funded entirely by BLM Partners
 - 7 studies



WHB Litigation Update

(Update since Elko Meeting and Status as of September 27, 2017)

- Cases during the last year 30
 - Colorado 3
 - Idaho 1
 - Montana 4
 - Nevada 2
 - Oregon 8
 - Utah − 4
 - Wyoming 6
 - USFS Cases
 - California 2



Off-Range Branch Update

- Off-Range Population (as of September 2017)
 - Corrals (10,925); Pastures (32,297); and Eco-Sanctuaries (591)
- New Off-Range Pasture Awards
 - Five awards made (KS and OK); 4,700 spaces
- Internet Adoption Website Rebuild (tentative January 2018)
 - New URL: www.wildhorsesonline.blm.gov
- Adoption Demand Study
 - Public Survey at WHB facility and satellite events
 - Comment Cards: September 14, 2017 July 31, 2018
- Private Care Placement Team
 - Comprehensive review of the Adoption/Sales program
 - Action Plan (Phase 1) Draft under review

Off-Range Branch Update

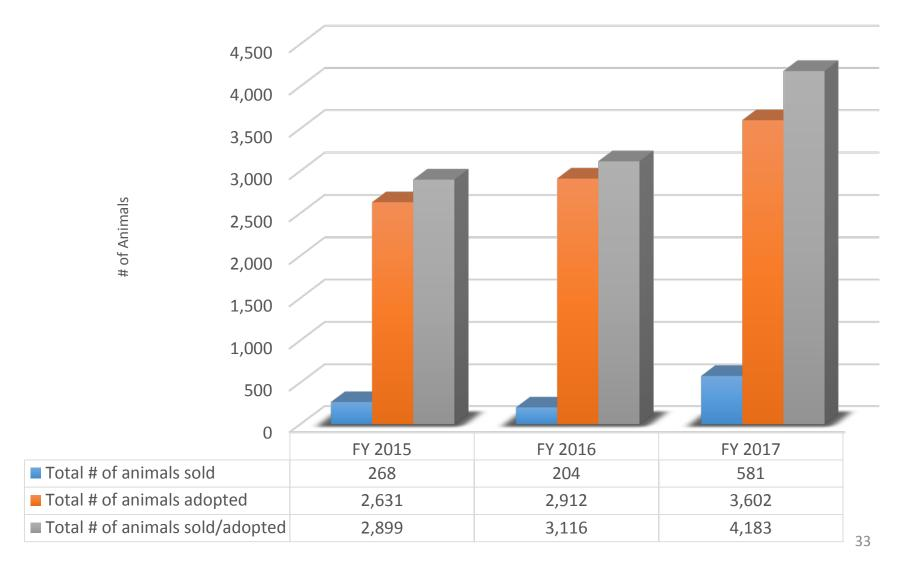
- New Adoption and Sale Brochure Produced
- Adoption Application Revised
- Eco-Sanctuaries
 - Increased # of events and tourists in FY 2017
 - Renewal of Deerwood Agreement, 2017 2022
 - Promotional Brochure Drafted
- Correctional Centers (as of September 2017)
 - AZ, CA, CO, KS, NV and WY
 - Placed over 300 trained animals; over 140 untrained animals
 - Various events: Expos, Open Houses and adoption/sale events
 - Converting five from Assistance Agreements to Contracts



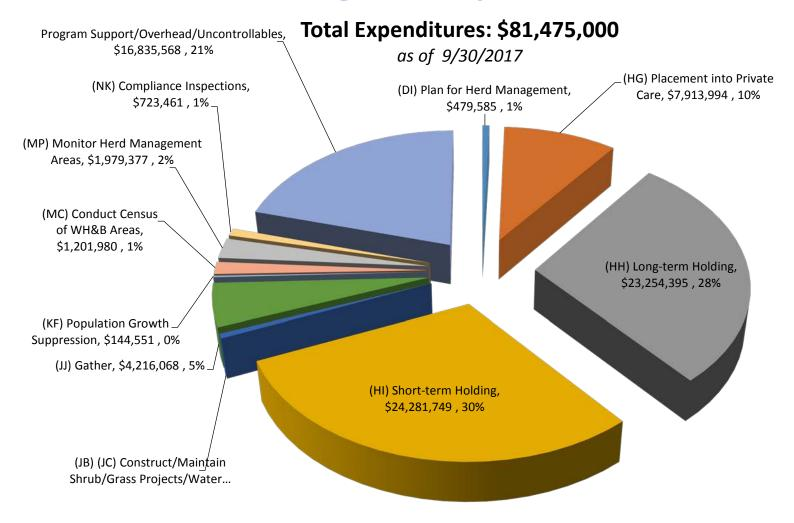
Off-Range Branch Update

- Mustang Heritage Foundation (Partnership)
 - Programs include: Extreme Mustang Makeover (EMM), Trainer Incentive Program (TIP), Storefront Program, Youth Program, and Veteran's Program
 - Placed over 1,800 trained animals through EMM and TIP
 - Three EMM's included sale-eligible, trained animals
 - Educational Seminars
 - Assistance Agreement Renewed, 2017-2022
- America's Mustang Virtual Reality Trailer
 - 2017 Tours: Cheyenne Frontier Days, Bartlesville, OK Off-Range Pasture Public Tour and Fort Worth, TX EMM
 - Five Virtual Reality Trailer Tours Planned in 2018
 - 40ft x 8 ½ft; LED TVs; Virtual Reality headsets; Stereo functionality

Off-Range Branch Update 2015 to 2017 Adoption & Sales Numbers



FY2017 WHB Program Expenditures*



^{*} Total expenditures includes L1110, L5210, L5220, L1920, and L9830, as well as L1060 (WHB Program), funding expended in FY2017.

FY2017 Unit Costs

- Gathers (JJ) \$1,001 per head
- Fertility Control Treatment (KF) \$2,500 per treated animal (includes gather costs)
- Adoption/Sale (HG) \$1,891 per head
- Holding in Off-Range Corrals (HI) \$5.06 per feed day
- Holding in Off-Range Pastures (HH) \$1.97
 per feed day